

OJSC "MOSCOW UNIFIED ELECTRICITY DISTRIBUTION COMPANY" (MOESK)

H1 2009 IFRS Results

Disclaimer



- This document is confidential and has been prepared by OJSC "Moscow Electric Grid Company" (the "Company") solely for use at the conference and may not be reproduced, retransmitted or further distributed to any other person or published, in whole or in part, for any other purpose. THIS DOCUMENT MAY NOT BE DISTRIBUTED IN OR INTO THE UNITED STATES OR TO A RESIDENT, NATIONAL OR CITITZEN OF THE UNITED STATES.
- This document does not constitute or form part of any advertisement of securities, any offer or invitation to sell or issue or any solicitation of any offer to purchase or subscribe for, any securities of the Company in any jurisdiction, nor shall it or any part of it nor the fact of its presentation, communication or distribution form the basis of. or be relied on in connection with. anv contract or investment decision.

These written materials are not an offer of securities for sale in the United States. Securities may not be offered or sold in the United States absent registration or an exemption from registration under the U.S. Securities act of 1933, as amended. Any public offer or distribution of securities to be made in the United States will be made in accordance with a prospectus that may be obtained from the issuer or selling security holder and that will contain detailed information about the company and management, as well as financial statements. The Company has not registered and does not intend to register any portion of any offering in the United States or conduct a public offering of any securities in the United States.

- This presentation is only addressed to and directed at persons in member states of the European Economic Area who are "qualified investors" within the meaning of Article 2(1)(e) of the Prospectus Directive (Directive 2003/71/EC) ("Qualified Investors"). In addition, in the United Kingdom, this presentation is being distributed only to, and is directed only at, (i) Qualified Investors who have professional experience in matters relating to investments who fall within Article 19(5) of the Financial Services and Markets Act 2000 (Financial Promotion) Order 2005, as amended (the "Order") and Qualified Investors falling within Article 49(2)(a) to (d) of the Order, and (ii) Qualified Investors to whom it may otherwise lawfully be communicated (all such persons together being referred to as "relevant persons"). This presentation must not be acted on or relied on (i) in the United Kingdom, by persons who are not relevant persons, and (ii) in any member state of the European Economic Area other than the United Kingdom, by persons who are not Qualified Investors. Any investment or investment activity to which this presentation relates is available only to (i) in the United Kingdom, relevant persons, and (ii) in any member state of the European Economic Area other than the United Investors, and will be engaged in only with such persons.
- The distribution of this presentation in other jurisdictions may be restricted by law and persons into whose possession this presentation comes should inform themselves about, and observe, any such restrictions.
- No reliance may be placed for any purpose whatsoever on the information contained in this document or on assumptions made as to its completeness. No representation or warranty, express or implied, is given by the Company, its subsidiaries or any of their respective advisers, officers, employees or agents, as to the accuracy of the information or opinions or for any loss howsoever arising, directly or indirectly, from any use of this presentation or its contents.
- This document may include forward-looking statements. These forward-looking statements include matters that are not historical facts or statements and reflect the Company's intentions, beliefs or current expectations concerning, among other things, the Company's results of operations, financial condition, liquidity, performance, prospects, growth, strategies, and the industry in which the Company operates. By their nature, forwarding-looking statements involve risks and uncertainties because they relate to events and depend on circumstances that may or may not occur in the future. The Company cautions you that forward-looking statements are not guarantees of future performance and that the actual results of operations, financial condition and liquidity of the Company and the development of the industry in which the Company operates may differ materially from those made in or suggested by the forward-looking statements contained in this document. In addition, even if the Company's results of operations, financial condition and liquidity or development of the industry in which the Company operates are consistent with the forward-looking statements contained in this document. In addition, even if the forward-looking statements contained in this document, those results or developments may not be indicative of results or developments in future periods. The Company does not undertake any obligation to review or confirm expectations or estimates or to update any forward-looking statements to reflect events that occur or circumstances that arise after the date of this presentation.
 - By attending this presentation, you agree to be bound by the foregoing limitations.

Company Overview

MOESK is the largest regional power supplying company in Russia which attends to over 98 %

consumers on the territory of Moscow and 95 % of the Moscow region.

Personnel- more than 15 000 employees.

Structure of the joint-stock capital:

Amount of the authorised capital - 24 353 545 787 RUB; Total number of the issued shares - 48 707 091 574 pieces; Total number of the shareholders - over 20 000.

Shareholders:

MRSK Holding – 51 %,

Gazprom Company Group – 31 %,

Moscow Government Company Group – 8 %,

Other physical and legal persons – 10 %

Free float – 8 %

Credit ratings are at the following level

Moody's: Ba2 with a stable prediction, Aa2.ru (Russian scale)

Tickers:

MICEX: MSRS

RTS: MSRS;MSRSG

Market capitalization as of 30 June 2009 is RUR 48 609 677 391

Market capitalization as of 21 December 2009 is RUR 64 780 431 793



Consolidated Interim Condensed Statement of Comprehensive Income

	6 months ended 30 June 2008		6 months ended 30 June 2009		Change	
	′000 RUB	'000 USD equivalent	′000 RUB	'000 USD equivalent	RUB %	USD % equivalent
Revenue	31 730 016	1 325 177	41 583 893	1 257 532	31	-5
Operating expenses	-26 059 526	-1 088 354	-30 890 953	-934 168	19	-14
Other operating income	1 006 585	42 039	1 162 533	35 156	15	-16
Results from operating activities	6 677 075	278 862	11 855 473	358 520	78	29
Finance income	336 692	14 062	157 124	4 752	-53	-66
Finance costs	-1 193 997	-49 866	-2 513 457	-76 009	111	52
Profit before income tax	5 819 770	243 058	9 499 140	287 263	63	18
Income tax expense	-1 550 632	-64 761	-2 007 002	-60 693	29	-6
Profit for the period	4 269 138	178 297	7 492 138	226 570	75	27
Total comprehensive income for the period	4 269 139	178 297	7 492 139	226 570	75	27

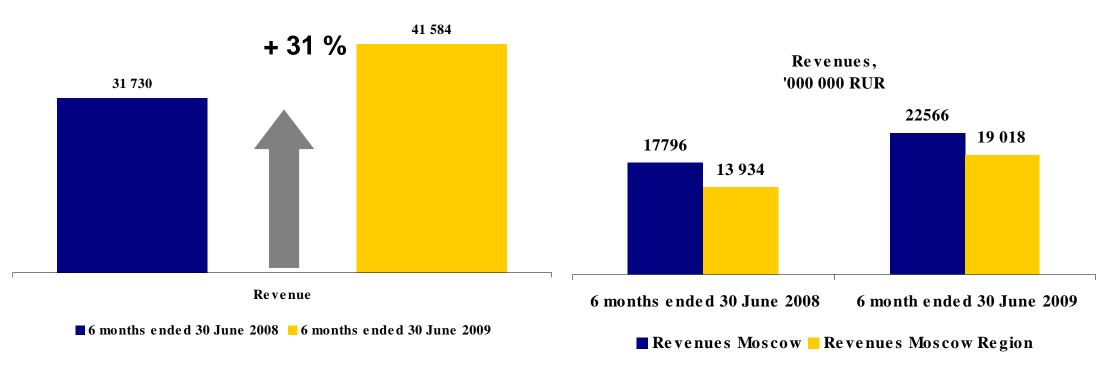
Consolidated Interim Condensed Statement of Comprehensive Income

	6 months ended 30 June 2008	6 months ended 30 June 2009
Rate of operating income	21,0	28,5
EBITDA, ′000 RUB	10 488 029	16 785 643
EBITDA margin, %	32	39
DEBT/EBITDA	3,24	2,66





6 months ended 30 June 2009 Revenues: 41 584 mln RUB



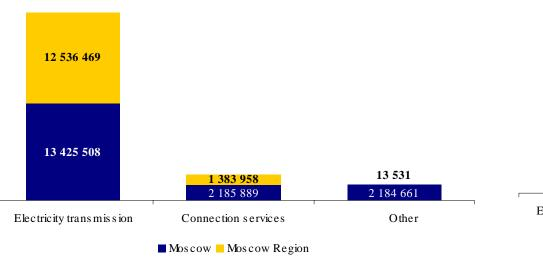
Revenues structure

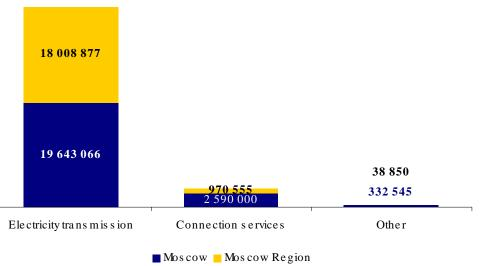


	6 months ended 30 June 2008 ' 000 RUB	6 months ended 30 June 2009
Revenue from marketing products and services, including:	31 730 016	41 583 893
Electric power transmission service	25 961 977	37 651 943
Connection service	3 569 847	3 560 555
Other activities services	2 198 192	371 395

External revenues 6 months ended 30 June 2008 '000 RUB

External revenues 6 months ended 30 June 2009 '000 RUB





Expenses structure



Т

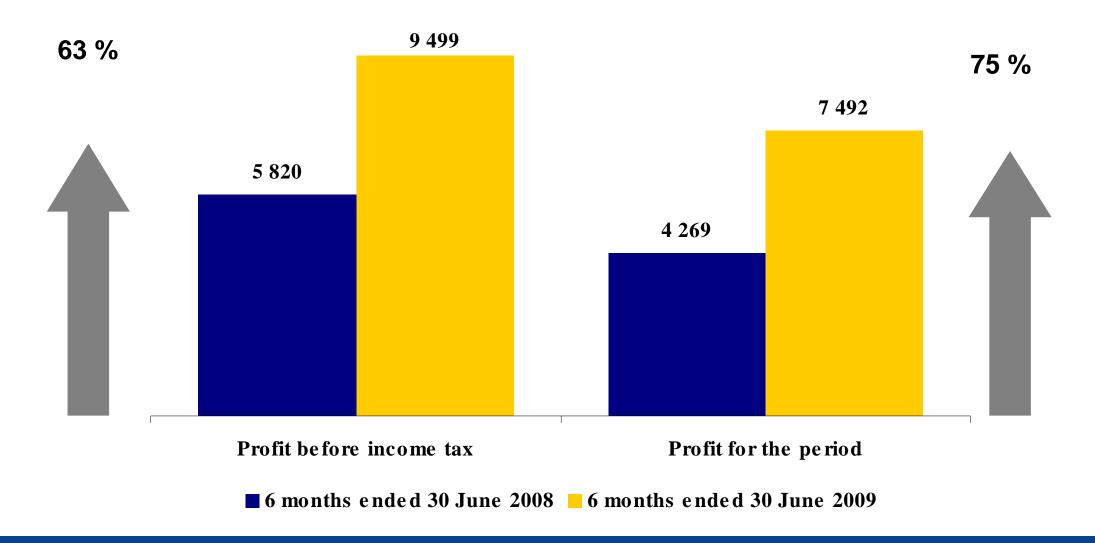
Т

	Operating expenses		Expenses structure:	6 months ended 30 June 2008 ′000 RUB	6 months ended 30 June 2009 ′000 RUB
-26 060			Electric power transmission service	7 481 953	9 002 445
			Buying electric system losses	2 195 626	5 271 200
			Depreciation and Amortization	3 810 954	4 930 170
			Employee benefits	3 839 848	4 538 929
■ 6 months ended	-30 891 6 months ended 30 June 2008 6 months ended 30 June 2009		Repair, maintenance and installation services	3 194 596	1 633 699
			Rent	1 093 983	1 133 108
		Technological connection services	568 060	832 071	
			Electricity metering services	935 896	626 468
			Consulting, legal, audit services	314 905	605 840
			Raw materials and supplies	445 504	377 354
	19	9 %	Insurance	261 703	302 520
			Taxes other than income tax	164 566	204 801
			Other expenses	1 751 932	1 432 348
				26 059 526	30 890 953





Profit for the period: 7 492 mln RUB

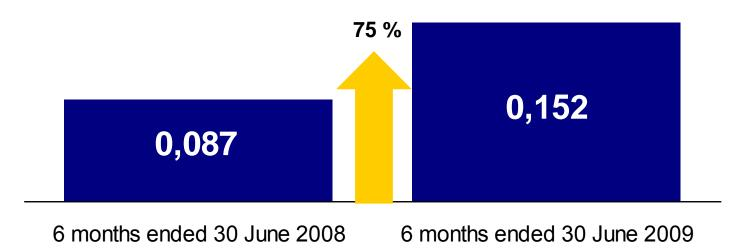


18.01.2010

Basic earning per ordinary share

	6 months ended 30 June 2008	6 months ended 30 June 2009		
Total comprehensive income attributable to:	'000 RUB	'000 RUB	Change, %	
Shareholders of OJSC MOESK	4 243 658	7 397 276	74	
Non-controlling interest	25 480	94 862	272	
Basic earnings per ordinary share(in Russian Roubles)	0,087	0,152	75	

Basic earning per ordinary share, RUB



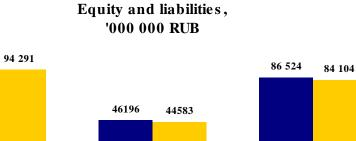


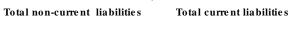


	31 Decemb	er 2008 equivalent	30 June	e 2009 equivalent			
	′000 RUB	^o 000 USD	′000 RUB	^v 000 USD			
ASSETS							
Non-current assets							
Property, plant and equipment	172 626 967	5 875 583	177 108 464	5 660 153			
Intangible assets	152 576	5 193	131 854	4 214	Accot	c.	
Long-term investments	2 500 000	85 091	2 500 000	79 897		Assets, '000 000	
Other non-current assets	12 285 055	418 138	10 663 649	340 796			
Deferred tax assets			192 946	6 166	187565 190597		
Total non-current assets	187 564 598	6 384 005	190 596 913	6 091 226			
						31 948 32 38	
Current assets						51 740 52 50	
Inventories	2 849 907	97 000	2 706 648	86 501	Total non-current as sets	Total current as se	
Income tax receivable	10 076	343	550 935	17 607	31 December 2008	30 June 2009	
Trade and other receivables	22 935 890	780 653	22 441 826	717 211			
Bank deposits							
Cash and cash equivalents	6 152 592	209 411	6 681 002	213 516			
Total current assets	31 948 465	1 087 407	32 380 411	1 034 835			
Total assets	219 513 063	7 471 412	222 977 324	7 126 061			

Equity and Liabilities

	31 December 2008		30 June		
EQUITY AND LIABILITIES	′000 RUB	In additional '000 USD	′000 RUB	In additional 000 USD	
Equity					
Share capital	24 353 546	828 904	24 353 546	778 307	
Treasury shares	-8 365	-285			
Additional paid in capital	18 580 888	632 425	18 580 888	593 821	
Revaluation rprovision	8 703 157	296 223	8 703 157	278 141	
Retained earnings	34 519 180	1 174 905	41 913 846	1 339 511	
Total equity attributable to the shareholders of OJSC MOESK	86 148 406	2 932 172	93 551 437	2 989 780	
Non-controlling interest	644 405	21 933	739 267	23 626	86793
Total equity	86 792 811	2 954 105	94 290 704	3 013 406	
Non-current liabilities					
Loans and borrowings	36 463 571	1 241 085	34 637 914	1 106 982	
Employee benefits	282 963	9 631	376 596	12 036	Total
Deferred tax liabilities	9 449 358	321 621	9 568 071	305 783	
Total non-current liabilities	46 195 892	1 572 337	44 582 581	1 424 801	
Current liabilities					
Loans and borrowings	19 796 981	673 816	16 626 659	531 366	
Income tax payable	67 402	2 294	-		
Other taxes payable	97 642	3 323	838 664	26 803	
Trade and other payables	65 867 457	2 241 886	66 211 059	2 116 018	
Provisions	694 878	23 651	427 657	13 667	
Total current liabilities	86 524 360	2 944 970	84 104 039	2 687 854	
Total equity and liabilities	219 513 063	7 471 412	222 977 324	7 126 061	





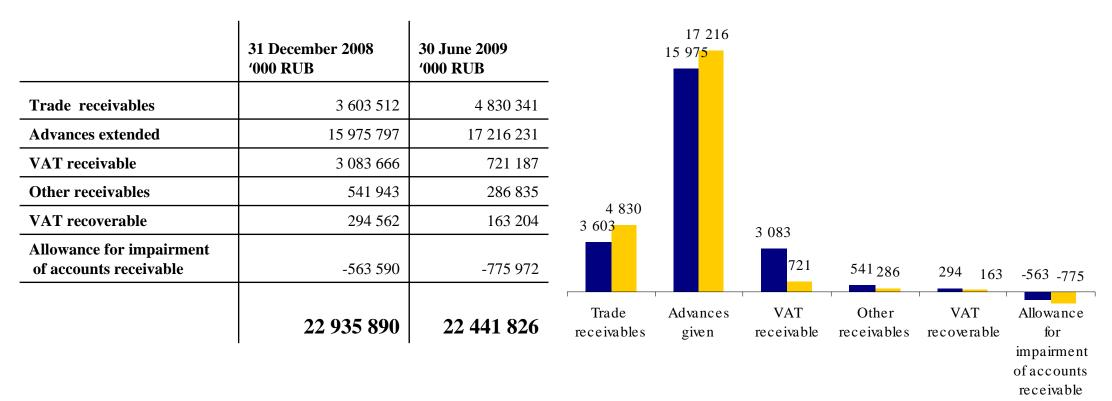
31 December 2008 30 June 2009

Total equity

18.01.2010

Trade and other receivables

Trade and other receivables, '000 000 RUB

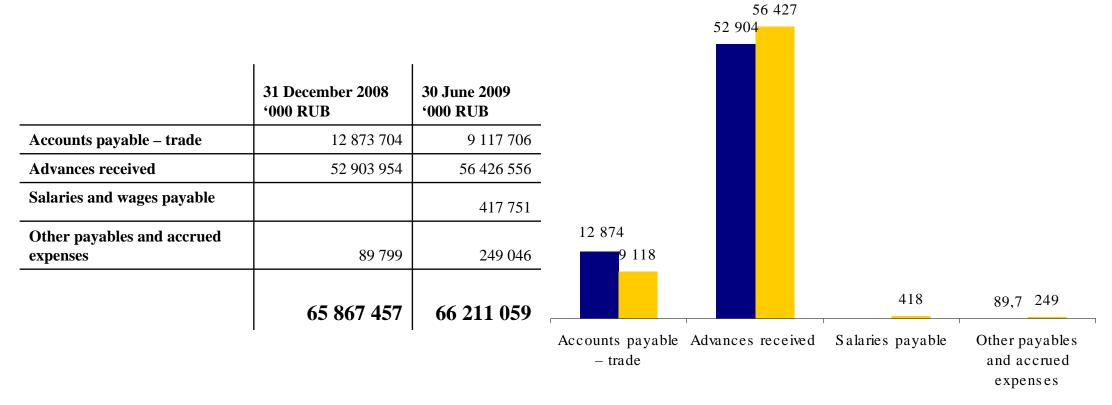


■ 31 December 2008 ■ 30 June 2009

Trade and other payable

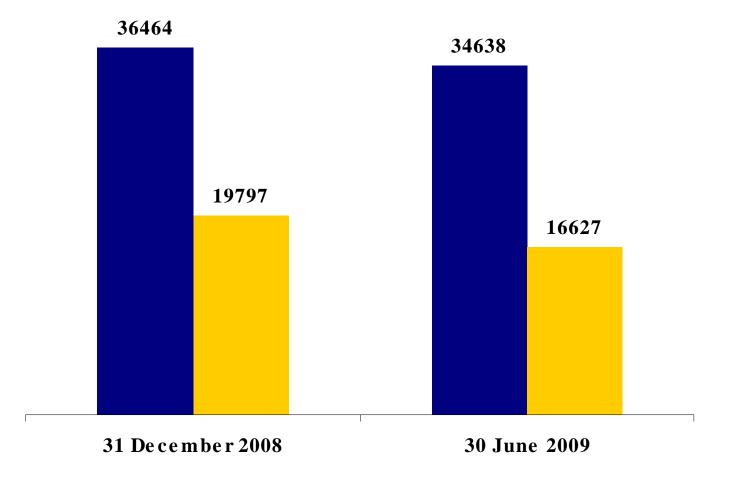


Trade and other payables, '000 000 RUB



31 December 2008 **30** June 2009

Loans and borrowings



Non-current liabilities Current liabilities





Thank you for your participations

