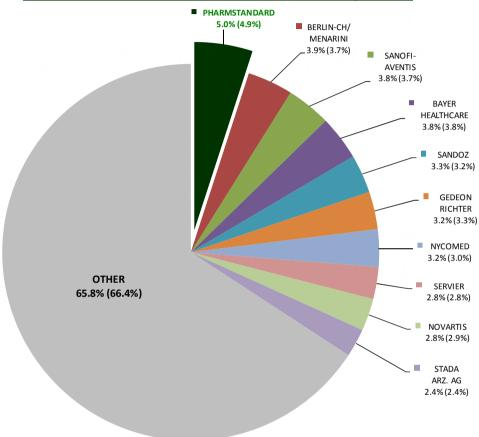


A Leader in the Russian Retail Segment

Market Share 9m2010- Retail Segment



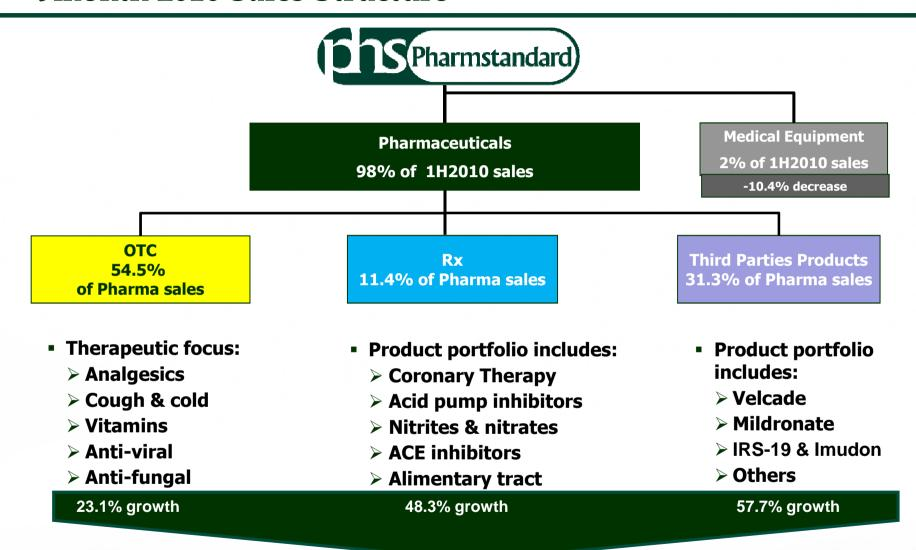
For 9 months 2010 volume of retail segment totaled 296 billion rubles (retail prices) with a gain of 11% compared to last year (266 billion rubles).

Retail sales grew 14% in rubles, which led to an increase in share from 4,9% to 5,0%.

Driving factor - the consumption.



9month 2010 Sales Structure

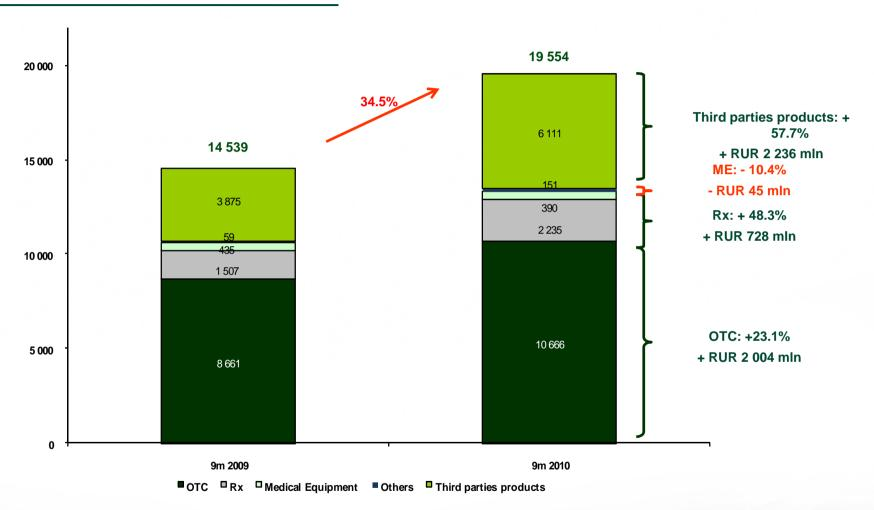


Pharmaceutical products (including TPP *) grew by 35.9% or RUR 5,060 million; RUR 19,164 million Organic growth (without TPP*) equaled 27.6% or RUR 2,824 million; amounting to RUR 13,052 million



Revenue Analysis 9m 2010

Sales structure, mln RUR

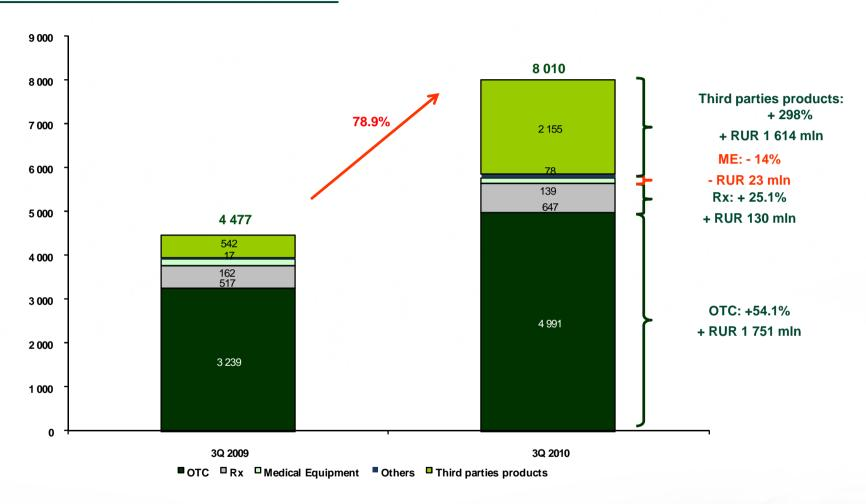


Total sales grew by 34.5% Third Parties Products 31.3% of Total Sales (2009:26.7%)

Т

Revenue Analysis 3Q 2010

Sales structure, mln RUR



Total sales grew by 78.9% Third Parties Products – 26.9% of Total Sales (2009: 12.1%)

Best Selling Brands 9momth2010 (excluding 3rd parties products)

	9m 2010			9m 2009			Volume 10/09		Sales 10/09	
No. DRAND	Volume	Sales (mIn		Volume (mln	•		01	01	01	0/
№ BRAND	(mln packs)	RUR)	sales	packs)	RUR)	sales	Change	%	Change	%
1 Arbidol	30.318	3 843	29.8%	21.805	2 570	25.3%	8.513	39.0%	1 273	49.5%
2 Pentalgin	26.492	1 374	10.7%	27.194	1 405	13.8%	-0.702	-2.6%	-30	-2.2%
3 Complivit	8.803	735	5.7%	9.273	641	6.3%	-0.469	-5.1%	94	14.6%
4 Terpincod	5.279	732	5.7%	4.270	591	5.8%	1.009	23.6%	141	23.8%
5 Codelac	5.784	485	3.8%	5.330	503	4.9%	0.454	8.5%	-18	-3.5%
6 Phosphogliv	1.412	469	3.6%	1.242	432	4.3%	0.170	13.7%	37	8.5%
7 Flucostat	3.899	451	3.5%	3.963	468	4.6%	-0.064	-1.6%	-17	-3.6%
8 Amixin	1.036	425	3.3%	0.682	293	2.9%	0.353	51.8%	132	45.1%
9 Afobazol	2.313	344	2.7%	2.229	324	3.2%	0.084	3.8%	20	6.3%
10 Rastan	0.235	315	2.4%	0.098	92	0.9%	0.137	139.4%	223	240.9%
TOP 10 total	85.571	9 175	71.1%	76.085	7 319	72.0%	9.486	12.5%	1 855	25.3%
Other brands	402.996	3 726	28.9%	426.056	2 849	28.0%	-23.060	-5.4%	877	30.8%
TOTAL SALES	488.568	12 901	100.0%	502.141	10 169	100.0%	-13.573	-2.7%	2 732	26.9%

VEP List product sales equaled RUR 10,955 million, having increased by RUR 4,460 million or by 68.7% s.

These sales contributed 56.0% to the Company's total sales for the period.

Top 10 OTC Brands 9month 2010 (excluding 3rd parties products)

9m 2010				9m 2009		Volume 10/09		Sales 10/09		
Nº BRAND	Volume (mln packs)	Sales (mIn RUR)	% of total sales	Volume (mln packs)	Sales (mIn RUR)	% of total sales	Change	%	Change	%
1 Arbidol	30.318	3 843				29.7%	8.513	39.0%	1 273	49.5%
2 Pentalgin	26.492	1 374	12.9%	27.194	1 405	16.2%	-0.702	-2.6%	-30	-2.2%
3 Complivit	8.803	735	6.9%	9.273	641	7.4%	-0.469	-5.1%	94	14.6%
4 Terpincod	5.279	732	6.9%	4.270	591	6.8%	1.009	23.6%	141	23.8%
5 Codelac	5.784	485	4.5%	5.330	503	5.8%	0.454	8.5%	-18	-3.5%
6 Flucostat	3.899	451	4.2%	3.909	459	5.3%	-0.011	-0.3%	-8	-1.8%
7 Amixin	0.900	383	3.6%	0.623	274	3.2%	0.277	44.5%	108	39.5%
8 Afobazol	2.313	344	3.2%	2.229	324	3.7%	0.084	3.8%	20	6.3%
9 Activated charcoal	54.878	188	1.8%	43.930	134	1.5%	10.948	24.9%	54	40.3%
10 Inhalyptum	5.805	173	1.6%	5.710	154	1.8%	0.095	1.7%	19	12.6%
TOP 10 total	144.473	8 709	81.7%	124.273	7 055	81.5%	20.200	16.3%	1 654	23.4%
Other brands	305.808	1 957	18.3%	348.298	1 606	18.5%	-42.490	-12.2%	351	21.8%
TOTAL SALES	450.280	10 666	100.0%	472.571	8 661	100.0%	-22.290	-4.7%	2 004	23.1%

OTC sales revenue reached RUR 10,666, representing an increase of RUR 2,004 million or 23.1% on the same period of 2009.

Top 10 Rx Brands 9month 2010 (excluding 3rd parties products)

	9m 2010			9m 2009			Volume 10/09		Sales 10/09	
	Volume	Sales (mln	% of total	Volume (mln	Sales (mIn	% of total				
Nº BRAND	(mln packs)	RUR)	sales	packs)	RUR)	sales	Change	%	Change	%
1 Phosphogliv	1.412	469	21.0%	1.242	432	28.7%	0.170	13.7%	37	8.5%
2 Rastan	0.235	315	14.1%	0.098	92	6.1%	0.137	139.4%	223	240.9%
3 Biosulin	0.481	233	10.4%	0.319	150	9.9%	0.162	50.8%	83	55.7%
4 Copmbilipen	1.842	177	7.9%	1.118	116	7.7%	0.724	64.7%	61	52.7%
5 Cocarboxylase	2.979	142	6.4%	1.488	45	3.0%	1.491	100.2%	97	217.8%
6 Picamilonum	2.527	98	4.4%	2.993	83	5.5%	-0.467	-15.6%	14	17.2%
7 Cyclodol	1.952	86	3.8%	1.880	78	5.2%	0.072	3.8%	8	9.7%
8 Sulfocamphocainum	1.791	71	3.2%	1.282	43	2.8%	0.509	39.7%	28	65.2%
9 Octolipen	0.338	64	2.8%	0.072	13	0.9%	0.266	370.1%	51	394.0%
10 Azitrox	0.393	62	2.8%	0.373	61	4.0%	0.021	5.6%	2	2.5%
TOP 10 total	13.949	1 716	76.8%	10.865	1 113	73.8%	3.084	28.4%	603	54.2%
Other brands	24.338	519	23.2%	18.705	394	26.2%	5.633	30.1%	124	31.6%
TOTAL SALES	38.287	2 235	100.0%	29.570	1 507	100.0%	8.717	29.5%	728	48.3%

RX product sales reached RUR 2,235 million.

This was an increase of RUR 728 million or 48.3% on the RUR 1,507 million recorded at the same period in 2009.

Third Parties Products 9month 2010

Sales 9m 2010	9m 2010 (RUR mln)	% of total sales	9m 2009(RUR mln)	% of total sales	Growth in 9m 2010/9m 2009 (RUR mln)	Growth in 9m 2010/9m 2009 (%)
Third parties products	6,111.4	31.3%	3,875.2	26.7%	2,236.3	57.7%
Velcade®	1,649.6	8.4%	2,278.1	15.7%	-628.5	-27.6%
Coagil VII	1,112.0	5.7%	0.0	0.0%	1,112.0	-
Prezista®	942.5	4.8%	0.0	0.0%	942.5	-
Midronate®	779.4	4.0%	804.6	5.5%	-25.2	-3.1%
Pulmozym®	610.2	3.1%	0.0	0.0%	610.2	-
IRS®-19, Imudon®	297.2	1.5%	480.5	3.3%	-183.3	-38.2%
Other Third parties products	720.5	3.7%	312.0	2.1%	408.5	131.0%

Third Parties Products sales increased by 57.7% or by RUR 2,236 million, reaching RUR 6,111 million.

Within the framework of the biotechnology project "GENERIUM":

Main objectives: Research & Development center

- biopharmaceutical products research and development
- collaboration with leading local scientific academic centers
- scientists with big pharma experience
- organization of local / international scientific board member

Project idea: To build the modern R&D center:

- Territory 70 hectares in central region (Pokrov, 80 km from Moscow)
- **Buildings and production facilities** 4500 sq. m.
- **Employees** 150 scientists with experience in R&D in biotechnology, chemistry, pharmacology and other scientific areas
- **Residential area** more than 10 000 sq. m. with all necessary infrastucture for 600 people.
- Total Investment planned 990 mln RUR
- **PHS investments by September 2010 –** RUR 630 million, of which RUR 150 million contributed to the equity capital of NauchTekhStroy Plus Ltd.
- **Project completion** end of 2010







Within the framework of the biotechnology project "GENERIUM":

- •Pharmstandard met all conditions of the Coagil VII (MNN Eptacog Alpha) delivery contract to the amount of RUR 1,112 million (excluding VAT) under the 7 nosologies program.
- •The product Diaskintest® for 2010 for the total amount of 133mln RUR (excluding VAT) will be delivered until the end of 2010.





Disclaimer and Confidentiality Requirements

This presentation does not constitute or form part of and should not be construed as, an offer to sell or issue or the solicitation of an offer to buy or acquire securities of OJSC Pharmstandard (the "Company") or any of its subsidiaries in any jurisdiction or an inducement to enter into investment activity. No part of this presentation, nor the fact of its distribution, should form the basis of, or be relied on in connection with, any contract or commitment or investment decision whatsoever.

This presentation has been prepared solely for use in connection with the possible offering of ordinary shares (the "Shares") and global depositary receipts representing shares ("GDRs" and, together with the Shares, the "Securities") in the Company (the "Offering"). This document is an advertisement and not a prospectus and any purchase of Securities in the Offering should be made solely on the basis of information contained in the prospectus and any supplemental prospectus to be published in respect of the Offering. The information contained in this presentation has not been independently verified. No representation, warranty or undertaking, express or implied, is made as to, and no reliance should be placed on, the fairness, accuracy, completeness or correctness of the information or the opinions contained herein. None of Augment Investments Limited (the "Selling Shareholder") or the Company or any of their respective affiliates, advisors or representatives shall have any liability whatsoever (in negligence or otherwise) for any loss howsoever arising from any use of this presentation or its contents or otherwise arising in connection with the presentation.

This presentation is only for persons having professional experience in matters relating to investments and must not be acted or relied on by persons who are not Relevant Persons (as defined below). Solicitations resulting from this presentation will only be responded to if the person concerned is a Relevant Person.

This presentation is not for distribution in, nor does it constitute an offer of securities in the United States, Canada, Australia or Japan. Neither the presentation nor any copy of it may be transmitted into the United States, its territories or possessions, or distributed, directly or indirectly, in the United States, its territories or possessions. Any failure to comply with this restriction may constitute a violation of US securities laws. The presentation is not an offer of securities for sale in the United States. Securities may not be offered or sold in the United States absent registration or an exemption from registration. The Company has not registered and does not intend to register any portion of the Offering in the United States or to conduct a public offering of any securities in the United States.

This presentation is made to and directed only at (i) persons outside the United Kingdom, (ii) qualified investors or investment professionals falling within Article 19(5) and Article 49(2) (a) to (d) of the Financial Services and Markets Act 2000 (Financial Promotion) Order 2005 (the "Order"), and (iii) high net worth individuals, and other persons to whom it may lawfully be communicated, falling within Article 49(2)(a) to (d) of the Order (such persons collectively being referred to as "Relevant Persons").

This presentation and its contents are confidential and must not be distributed, published or reproduced (in whole or in part) or disclosed by recipients to any other person, whether or not such person is a Relevant Person. Failure to comply with this restriction may constitute a violation of applicable securities laws. If you have received this presentation and you are not a Relevant Person you must return it immediately to the Company. This presentation does not constitute a recommendation regarding the securities of the Company.

This presentation is not a public offer or advertisement of Securities in the Russian Federation and is not an invitation to make offers to purchase any Securities in the Russian Federation, and must not be passed on to third parties or otherwise be made publicly available in Russia. The GDRs have not been and will not be registered in Russia and are not intended for "placement" or "circulation" in Russia. This presentation includes 'forward-looking statements'. These statements contain the words "anticipate", "believe", "intend", "estimate", "expect" and words of similar meaning. All statements other than statements of historical facts included in this presentation, including, without limitation, those regarding the Company's financial position, business strategy, plans and objectives of management for future operations (including development plans and objectives relating to the Company's projects and services) are forward-looking statements. Such forward-looking statements involve known and unknown risks, uncertainties and other important factors that could cause the actual results, performance or achievements of the Company to be materially different from results, performance or achievements expressed or implied by such forward-looking statements. Such forward-looking statements. Such forward-looking statements are based on numerous assumptions regarding the Company's present and future business strategies and the environment in which the Company will operate in the future. These forward-looking statements speak only as at the date of this presentation. Each of the Company and the Selling Shareholder and their respective agents, employees and advisers, expressly disclaims any obligation or undertaking to update any forward-looking statements contained herein.

The information and opinions contained in this document are provided as at the date of this presentation and are subject to change without notice. All information not separately sourced is from Company data.



