



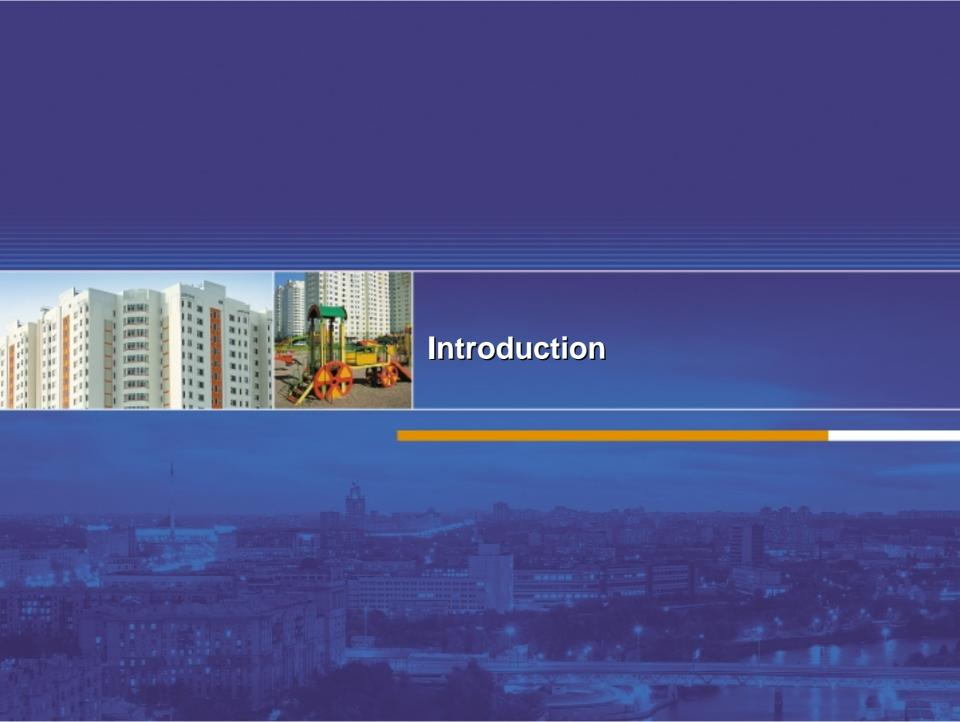
Financial Results for the 6 months ended June 30 2009

October 16 2009

Content



Introduction	3
Financial Results for the 1H2009	6
Strategy Overview	10
Outlook	14
Appendix	15
Disclaimer	19

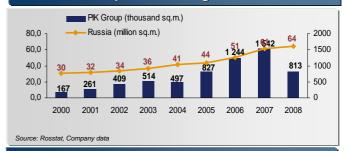


Proven track record in Russian real estate

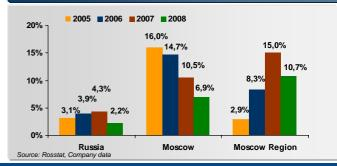


- Leading residential developer in Russia, focusing on mass market communities
- Proven track record in RE development, since inception completed over 9.0MM square meters of buildable space (equivalent to approx. 150,000 units)
- Vertically integrated business model with annual production capacity of 1.2MM sqm housing
- Large and diversified landbank of 16.9MM net sellable sqm
- Founded in 1994, public since June 1, 2007

Volume of completed housing in 2000-2008



Estimated Market Share in 2005-2008



Mass market residential developments



Novokurkino, Moscow Region, 1 160k m²



Dolgoprudny, Moscow Region, 420k m²



New-Peredelkino, Moscow, 211k m²



Yaroslavskiy, Mytishi, Moscow Region, 987k m2

Shareholders structure and management changes in 2009







Kirill V. Pisarev
Founding Shareholder,
Chairman of the BOD

 Kirill V. Pisarev on July 29 2009 was elected as the new chairman of the Board of Directors of PIK Group

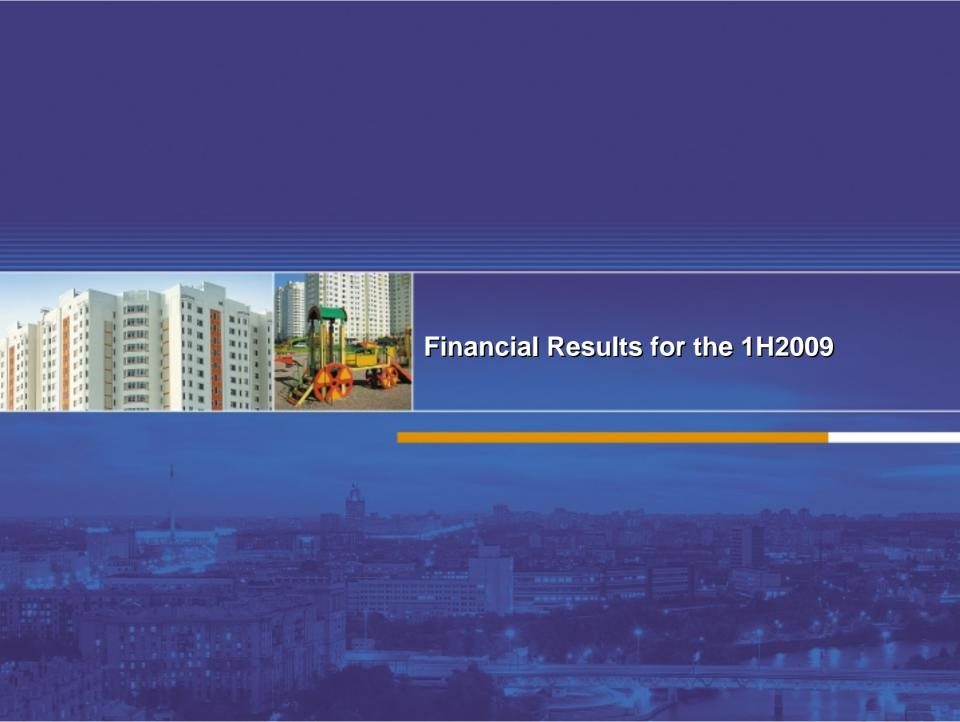
- On April 1 2009 Nafta Moskva affiliated company has acquired 25% stake in PIK Group
- Following the above transaction, the founding shareholders' stake in the Group reduced to 34%
- Nafta Moskva is a well-connected private equity fund, with significant experience in crisis management
- Following EGM held on October 2 2009, representatives from Sberbank and VTB were elected into the BOD



Pavel A. Poselenov

CEO since July 29 2009

 Pavel A. Poselenov, former part of PIK
 Management team, was appointed as
 PIK Group's CEO



Key financials



Key Financial Highlights

(\$MM)

	FY08	1H08	1H09	Change%
Revenue	1 434	859	361	(58%)
Gross Profit Gross Profit Margin	371 26%	320 37%	74 21%	(77%)
EBITDA EBITDA Margin	(1 065) (74%)	200 23%	(106) (29%)	(153%)
Adjusted EBITDA Adjusted EBITDA Margin	124 8,6%	201 23%	(65) (18%)	(132%)
Net Income/(loss) Net Income Margin	(1 134) (79%)	93 11%	(185) (51%)	(299%)

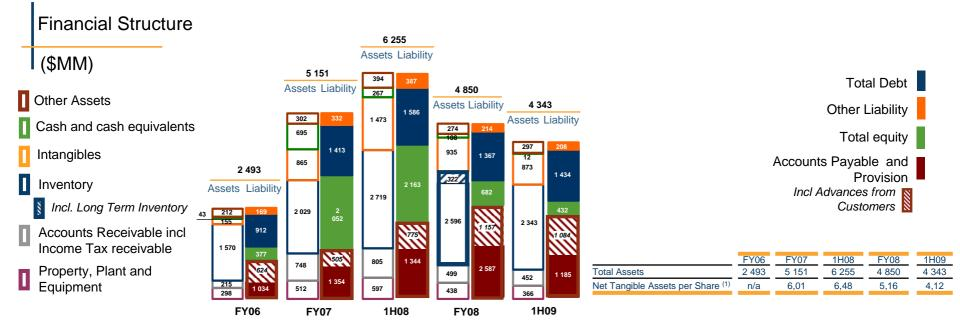
Source: Management accounts for FY08 audited by KPMG; Management accounts for 1H08 and 1H09 reviewed by KPMG

Note: Ruble amounts were converted at average exchange rates of 24,8639 RUB/USD, 23,9647 RUB/USD and 33,2702 RUB/USD for the FY08, 1H08 and 1H09 accordingly

⁽¹⁾ EBITDA represents net profit/loss for the year before income tax expenses, interest expense, depreciation and amortization. EBITDA is not a measure of financial performance under IFRS. You should not consider it an alternative to net profit for the year as a measure of operating performance or to cash flows from operating activities as a measure of liquidity. Our calculation of EBITDA may be different from the calculation used by other companies and therefore comparability may be limited. We believe that EBITDA provides useful information to investors because it is an indicator of the strength and performance of our ongoing business operations, including our ability to fund discretionary spending such as capital expenditures, acquisitions of subsidiaries and other investors and other investors acquired or constructed in prior periods.

Balance sheet





- Total assets as of June 30 2009 decreased by 10,5% and reached US\$4,34billion (December 31 2008: US\$4,85billion);
- Net tangible assets per share as of June 30 2009 amounted to approximately US\$4.12 (December 31 2008: US\$5.16);
- Total debt as of June 30 2009 has not changed significantly and amounted to US\$1,43billion (December 31 2008: US\$ 1,37billion);
- Net debt as of June 30 2009 amounted to US\$1,42billion (December 31 2008: US\$1.26billion).

Note: (1) Net tangible assets per share calculated as total assets less total debt less intangible assets divided by number of shares outstanding Source: Management accounts for 1H08 and 1H09 reviewed by KPMG; FY06, FY07, FY08 audited by KPMG

Cash flow statement



Cash Flow Statement

(\$MM)

FY08	1H08	1H09
(1 134)	93	(185)
127	201	(14)
496	160	2
330	79	(43)
(897)	(570)	(69)
10	41	28
(558)	(451)	(84)
686	712	95
126	258	12
	(1 134) 127 496 330 (897) 10 (558) 686	(1 134) 93 127 201 496 160 330 79 (897) (570) 10 41 (558) (451) 686 712



Leader in Russian affordable residential housing





Focus on affordable mass market housing development

Finalize loan portfolio restructuring

Increase business efficiency through cost cutting and tighter control over construction costs

Meet existing liabilities in real estate development towards our buyers

Extension of sales to various government bodies

Focus on highly liquid mass market projects in Moscow Region and Moscow

Finalize loan portfolio restructuring



Total Debt as of June 30 2009 RUB 44,86bn (USD 1,43bn) Sberbank made a decision to restructure existing debt of RUB14bn up to 5 years with 2,5 years grace period, equal quarterly amortization after 2,5 years

 Sberbank also committed to provide RUB12.7bn additional project financing subject to receipt of government guarantee and bilateral restructuring with 80% of the creditors (excluding VEB)

 On September 17 2009 the Russian Government Commission approved a government guarantee in favor of PIK Group in the amount of RUB14,375bn

RUB8,2 bn

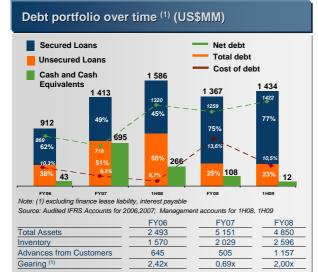
RUB14,0 bn

VEB is considering 1 year extension of PIK facility (currently end of 2009)

RUB21,0 bn

 PIK is finalizing negotiations with the rest of the creditors. Asset settlements, debt extension up to 5 years with grace period and various alternatives are being offered.

Expected total debt after debt restructuring and receipt of new financing RUB ~48bn (USD~1,6bn)



Note: RUB amounts were converted at the following closing rates: 26.3311, 24.5462, 23.46, 29,3804 and 31,2904 for 31/12/06, 31/12/07, 30/06/08, 31/12/08 and 30/06/09 accordingly (1) Gearing is calculated as Debt divided by Equity

Leader in Russian affordable residential housing



Increase business efficiency through cost cutting and tighter control over construction cost

Meet existing liabilities in real estate development towards our buyers

Extension of sales to various government bodies

Focus on highly liquid mass market projects in Moscow Region and Moscow

- Implemented tighter control over construction costs
- Reduced overheads and administrative expenses by 45,7% in 1H09 as compared to 2H08⁽¹⁾
- Rationalized headcount (over 2,500 people made redundant) (1)
- Postponed capex for regional facilities acquired in 2008 (i.e. rolling over the new technology into the regions is put 'on hold')
- Suspended commercial projects development till debt financing is in place
- Closed down CIS offices
- Continue optimizing the Group's structure

Finish apartments already presold to over 18,000 customers

- Maintain integrity of the business, which employs approx. 11,000 people
- Continue business with companies which employ another 40,000 people in allied industries (cement producers, steel works etc.)

Cooperate with federal and local authorities in social housing programs:

- contracts were signed with N.
 Novgorod, Obninsk and
 Moscow city local authorities
- Continue negotiations with Ministry of Defense
- Extend subcontracting activity with local authorities

- Maximize usage of existing production capacities
- Secure future cashflows by focusing on strong demand areas (Moscow region and Moscow)
- Maximize number of prefab buildings to increase efficiency of PIK production capacity

Outlook



- PIK short-term priorities are:
 - finalize debt restructuring in 4Q09
 - obtain first tranches of new project financing from Sberbank to resume construction velocity on its own residential developments from the pipeline
- PIK targets approximately 800k sqm of total completions in 2009 year
- Going forward PIK intends to implement more flexible and aggressive sales & marketing policy

"It is just the right time to purchase residential real estate as prices are close to the bottom. It seemed that in order not to continue construction velocity, developers were selling apartments nearly at cost without expecting huge profits. Clearly, prices will demonstrate stable growth by the end of the year" Source: German O. Gref, CEO of Sberbank in an interview published in Vedomosti on July 27 2009⁽¹⁾

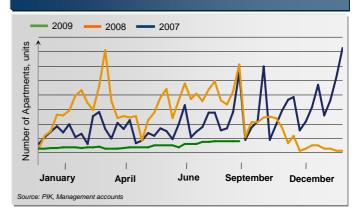
"There is no point in waiting for residential prices to go down 2-3 times. Those having enough money shall buy residential real estate right now. Due to the crisis residential prices in Moscow have already fallen, those who expect further decrease may miss the right opportunity to buy"


Source: Vladimir Resin, Deputy Major of Moscow, in charge of housing construction in Moscow in an interview published in Vedomosti on September 21 2009⁽¹⁾

Number of secondary transactions in Moscow



Retail cash collections from sales





Projects under active development (selected)



Projects under active construction in Moscow



Prospekt Budennogo, Moscow (NSA:19k sqm)





New Peredelkino, Moscow (NSA: 103ksqm)



Kahovka, Moscow (NSA: 11k sqm)

- Note: (1) sample pictures, not the whole list of projects is provided on this slide
 - (2) active development means works on the site
 - (3) total NSA for projects under active development is over 2MM sqm

Projects under active construction in Moscow Region



Mytischi, Yaroslavsky, Moscow Region (NSA: 881ksqm)



Novokurkino, Khimki, Moscow Region (NSA: 742k sqm)



03 March 2008 04 May 2008 01 August 2009 15 September 2008

Krasnaya Gorka, Lubertsy, Moscow Region (NSA: 324k sqm)

Further Questions





PIK Group Headquarters

Barrikadnaya Str. 19, bld.1,

Moscow,

Russia 123242

www.pik.ru

Investor Relations

Szalkay Viktor

Direct: +7 (495) 505-97-33 (ext. 1358 or 1315)

E-mail: ir@pik.ru

Disclaimer



By attending the meeting where this presentation is made, or by reading the presentation slides, you agree to the bound by the following limitations:

The information contained herein has been prepared by PIK Group ('the Company'). Such information is confidential and is being provided to you solely for your information and may not be reproduced, retransmitted, further distributed to any other person or published, in whole or in part, for any purpose. The opinions presented herein are based on general information gathered at the time of writing and are subject to change without notice. The Company relies on information obtained from sources believed to be reliable but does not guarantee its accuracy or completeness.

These materials may contain statements about future events and expectations that are forward-looking statements. These statements typically contain the words "anticipate", "believe", "intend", "estimate", "expect", "plans" and words of similar meaning. By their nature forward looking statements involve risk and uncertainty because they relate to events and depend on circumstances that will occur in the future. Investment in the Company will also involve certain risks. There maybe additional material risks that are currently not considered to be material or of which the Company and its advisors or representatives are unaware. Any statement in these materials that is not a statement of historical fact is a forward-looking statement that involves known and unknown risks, uncertainties and other factors which may cause our actual results, performance or achievements to be materially different from any future results, performance or achievements expressed or implied by such forward-looking statements. We assume no obligations to update the forward-looking statements contained herein to reflect actual results, changes in assumptions or changes in factors affecting these statements.

No representation or warranty, express or implied, is made as to, and no reliance should be placed on, the fairness, accuracy, completeness or correctness of the information, or opinions contained herein. The Company or any of their respective affiliates, advisors or representatives shall have any responsibility or liability whatsoever (for negligence or otherwise) for any loss howsoever arising from any use of this document or its contents or otherwise arising in connection with this document. The information set out herein may be subject to updating, completion, revision, verification and amendment and such information may change materially.

This presentation does not constitute an offer or invitation to sell, or any solicitation of any offer to subscribe for or purchase any securities and nothing contained herein shall form the basis of any contract or commitment whatsoever. No reliance may be placed for any purposes whatsoever on the information contained in this presentation or on its completeness, accuracy or fairness. The information in this presentation is subject to verification, completion and change. Accordingly, no representation or warranty, express or implied, is made or given by or on behalf of the Company or any of its shareholders, directors, officers or employees or any other person as to the accuracy, completeness or fairness of the information or opinions contained in this presentation. None of the Company nor any of its shareholders, directors, officers or employees nor any other person accepts any liability whatsoever for any loss howsoever arising from any use of this presentation or its contents or otherwise arising in connection therewith.

Investors and prospective investors in securities of any issuer mentioned herein are required to make their own independent investigation and appraisal of the business and financial condition of such company and the nature of the securities. Any decision to purchase securities in the context of a proposed offering of securities, if any, should be made solely on the basis of information contained in an offering circular or prospectus published in relation to such an offering.